## Year 2 Statistics

## Name

Rosie draws a tally chart for the hair colour of the children in her class.

Hair colour	Tally	Number
Brown		
Blonde		I
Black	₩T I	6
Ginger		2

How many children have brown hair?

children

l mark

l mark

I mark

R©se Maths 2

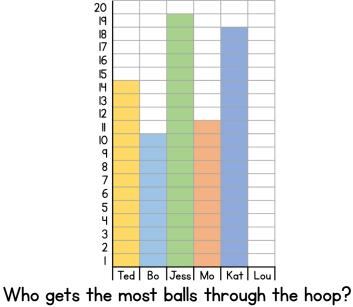
Complete the tally for children with blonde hair.

How many children are in Rosie's class?

children

The children in class 2 have a competition. They count how many balls go through a hoop in l minute.

The diagram shows the results.



How many more balls does Kat get through the hoop than Mo?

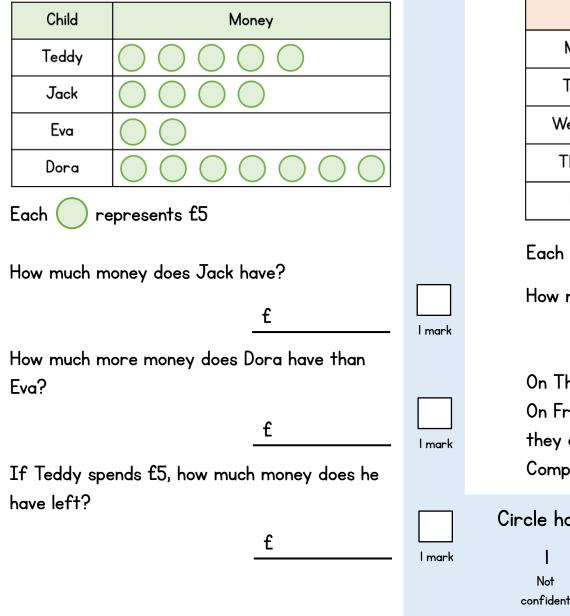
Lou gets 5 balls through the hoop. Show this information on the block diagram. l mark

l mark

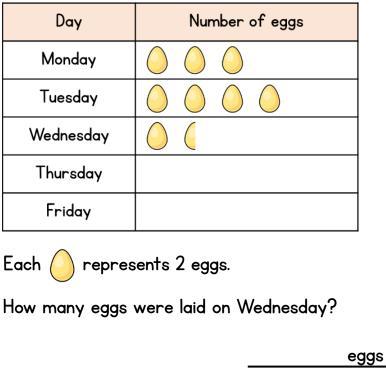
3

The pictogram shows how much money 4

children have in their money box.



The pictogram shows how many eggs some chickens lay each day.



On Thursday, the chickens lay 4 eggs. On Friday, the chickens lay one more egg than they do on Thursday. Complete the pictogram.

## Circle how confident you feel with statistics.

Verv

confident

l mark

2 marks